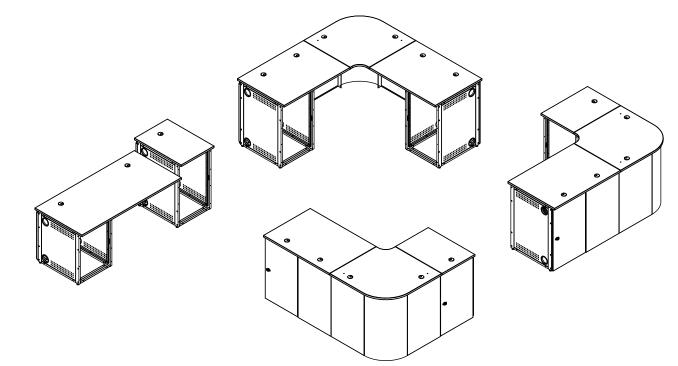


Instructor Media Console

Technical Specifications

See p.4 for all IMC components



The Instructor's Media Console is a modular system that consists of several base parts that can be assembled in a number of configurations to fit into your classroom, and meet your workspace and AV rack requirements. The IMC is available in two heights (29"H and 36"H) and consists of worksurfaces, corner panels, straight panels, equipment racks, and other parts to make a complete console.

Features and Benefits

- Modular design and wide variety of optional accessories allow easy configuration for any environment
- Scratch and impact-resistant high-pressure laminate top provides a durable, useful worksurface for instructors
- Worksurface provides ample room for papers, laptops, projectors, and most peripherals
- Equipment racks feature rack-rail equipment mounting
- Lockable access doors provide security and quick-access to the front and rear of the console making it easy to maintain audio, video, and multi-media equipment
- 2" round grommet(s) in worksurfaces (cover included)
- Side equipment rack grommet holes and worksurface grommets provide superior cord management
- · Ventilated equipment rack side panels keep equipment cool
- Optional locking front doors can be mounted to swing from the left or right-hand side of the equipment rack
- Leveling glides keep unit level on uneven surfaces
- Durable powder coated steel chassis provides a long-lasting finish
- Warranted to be free of all defects in materials and workmanship for 10 years
- · Designed and assembled in Chippewa Falls, WI, USA

Construction

- The worksurface is constructed from 1" thick composite board with high-pressure laminate on one face, and a balancing phenolic backer on the opposing face
- Worksurface edges are covered with black 3mm vinyl edgeband
- Equipment racks are made of welded, 1" x 1" and 1" x 2" rectangular 16-gauge steel tubing
- · Equipment rack side panels are 20-gauge steel
- Filler panels and doors are 16-gauge steel
- · Front and rear doors have full-length piano hinges
- All metal components are finished with a scratch-resistant powder coat epoxy
- IMC components are shipped knocked-down (KD) and require assembly

Ordering Instructions

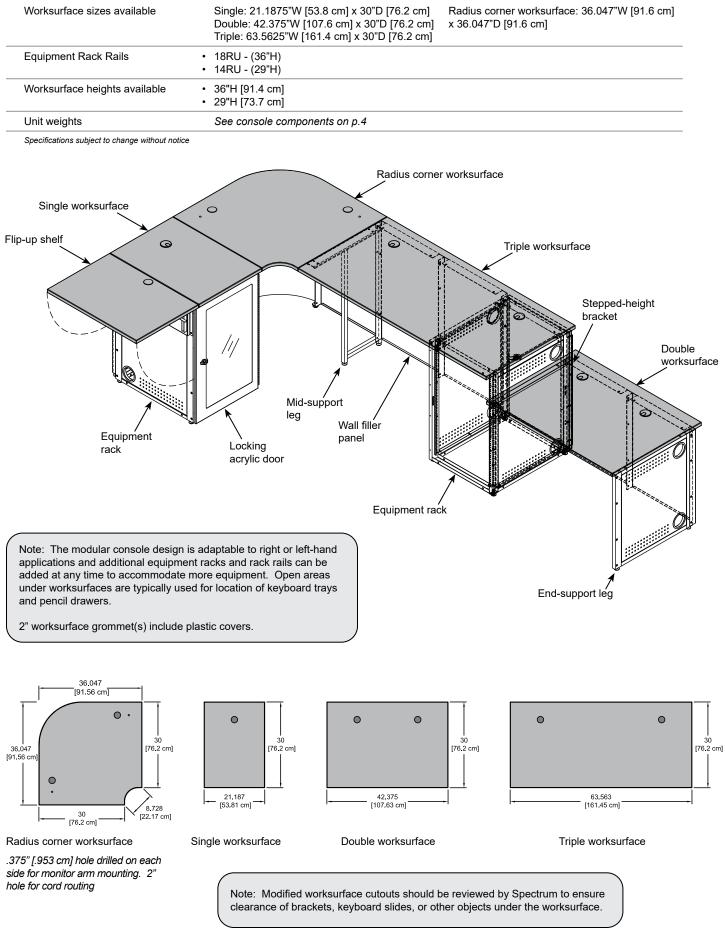
Spectrum has designed this product to receive the useful options shown here. To ensure your options are ordered correctly please call 1-800-235-1262.

Color Options

Worksurface and metal available in some Spectrum Expressions colors. See **spectrumfurniture.com** for complete color information.

Note: IMC edgebanding is only available in black at this time.

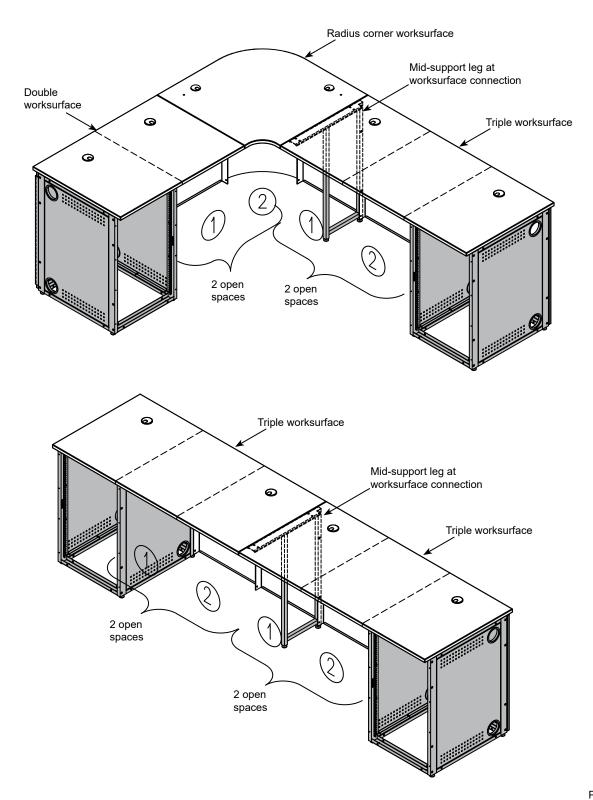
Specifications



Worksurface Support Guidelines

For adequate support, areas under worksurfaces generally should not exceed a span of more than 2 open spaces (or wall filler panels) wide.

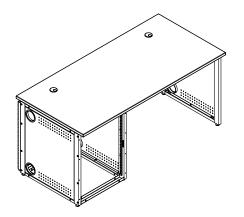
- When a radius corner is used with two double worksurfaces that have equipment rack support, a mid-support leg usually is not necessary
- When a radius corner is next to a double worksurface, an equipment rack or mid-support leg should be used to support the double worksurface
- When a triple worksurface is specified, at least one equipment rack should be used underneath to provide adequate support
- Mid-support legs are used at the seam two worksurfaces
- · End-support legs are used at the end of a worksurface

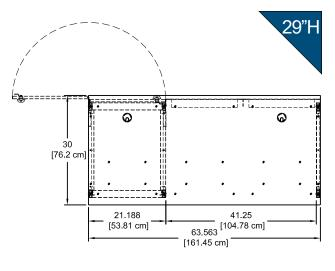


Instructor Media Console Components

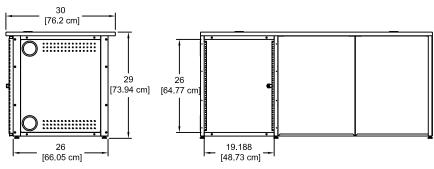
	Product Number	Description	Dimensions	Unit Weight
	68156	36H Radius Corner	36"W [91.44 cm] x 36"D [91.44 cm] x 36"H [91.44 cm]	135 lb [61.3 kg]
	68106	29"H Radius Corner	36"W [91.44 cm] x 36"D [91.44 cm] x 29"H [73.66 cm]	130 lb [59 kg]
	68202	Triple worksurface	63.5625"W [161.45 cm] x 30"D [76.2 cm] x 1"H [2.54 cm]	65 lb [29.5 kg]
···	68201	Double Worksurface	42.375"W [107.6 cm] x 30"D [76.2 cm] x 1"H [2.54 cm]	46 lb [20.9 kg]
\sim	68200	Single Worksurface	21.1875"W [53.8 cm] x 30"D [76.2 cm] x 1"H [2.54 cm]	28 lb [12.7 kg]
	68157	36" Equipment Rack	21.1875"W [53.8 cm] x 30"D [76.2 cm] x 36"H [91.44 cm]	64 lb [29.1 kg]
	68107	29" Equipment Rack	21.1875"W [53.8 cm] x 30"D [76.2 cm] x 29"H [73.7 cm]	50 lb [22.7 kg]
	68151	36" Wall Filler Panel	21.1875"W [53.8 cm] x 1"D [2.54 cm] x 36"H [91.44 cm]	18 lb [8.2 kg]
	68101	29" Wall Filler Panel	21.1875"W [53.8 cm] x 1"D [2.54 cm] x 29"H [73.7 cm]	15 lb [6.8 kg]
	68155	36" End-Support Leg	1"W [2.54 cm] x 30"D [76.2 cm] x 36"H [91.44 cm]	20 lb [9.1 kg]
a	68105	29" End-Support Leg	1"W [2.54 cm] x 30"D [76.2 cm] x 29"H [73.66 cm]	16 lb [7.3 kg]
	68154	36" Mid-Support Leg	1"W [2.54 cm] x 24"D [61 cm]x 28"H [71.1 cm]	11 lb [5 kg]
	68104	29" Mid-Support Leg	1"W [2.54 cm] x 24"D [61 cm] x 21"H [53.3 cm]	9 lb [4.1 kg]

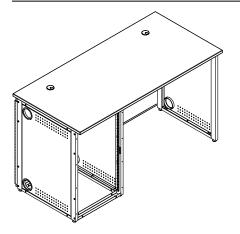
Standard Console Configurations



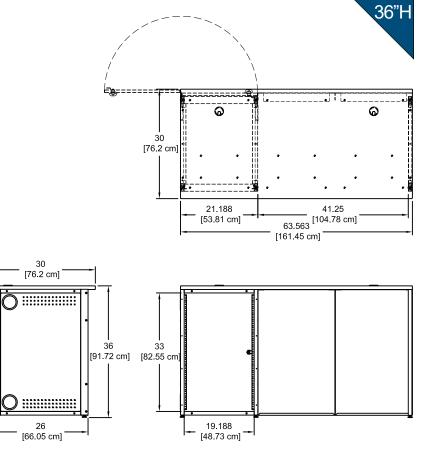


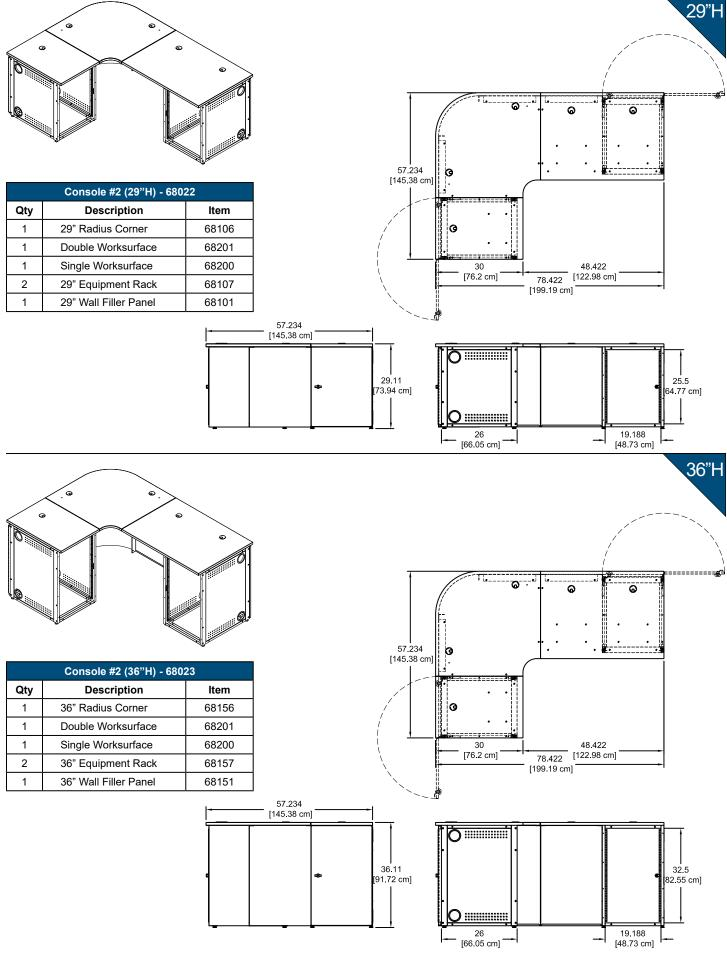
Console #1 (29"H) - 68020		
Qty	Description	ltem
1	Triple Worksurface	68202
1	29" Equipment Rack	68107
2	29" Wall Filler Panel	68101
1	29" End-Support Leg	68105

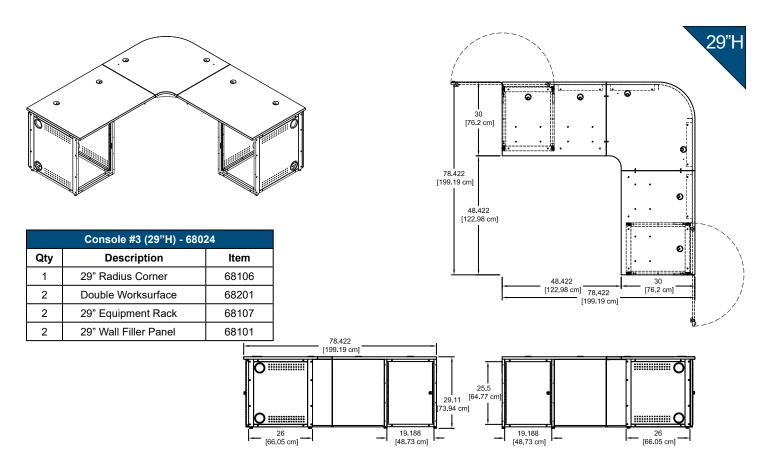




Console #1 (36"H) - 68021		
Qty	Description	Item
1	Triple Worksurface	68202
1	36" Equipment Rack	68157
2	36" Wall Filler Panel	68151
1	36" End-Support Leg	68155



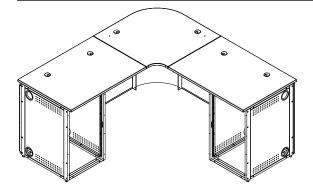




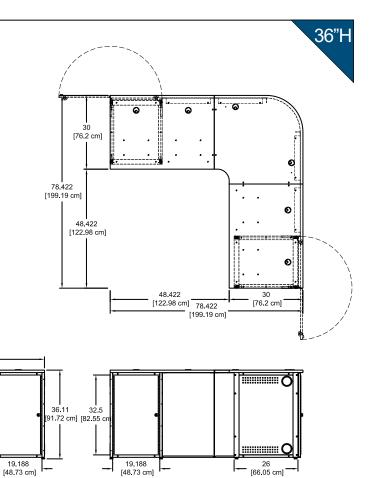
78.422 [199.19 cm]

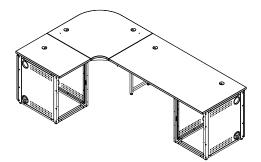
Ò

26 [66.05 cm]

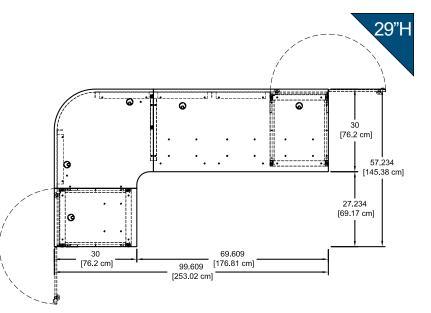


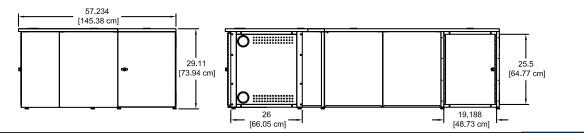
Console #3 (36"H) - 68025		
Qty	Description	ltem
1	36" Radius Corner	68156
2	Double Worksurface	68201
2	36" Equipment Rack	68157
2	36" Wall Filler Panel	68151

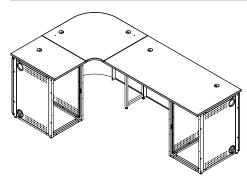




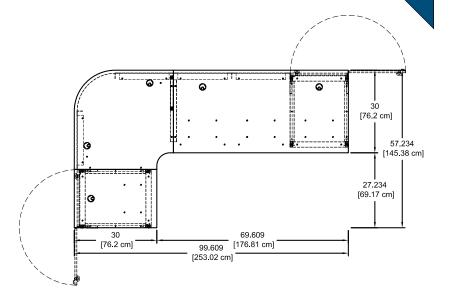
Console #4 (29"H) - 68026		
Qty	Description	ltem
1	29" Radius Corner	68106
1	Triple Worksurface	68202
1	Single Worksurface	68200
2	29" Equipment Rack	68107
2	29" Wall Filler Panel	68101
1	29" Mid-Support Leg	68104

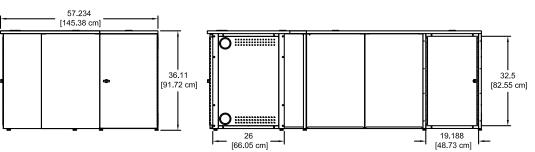




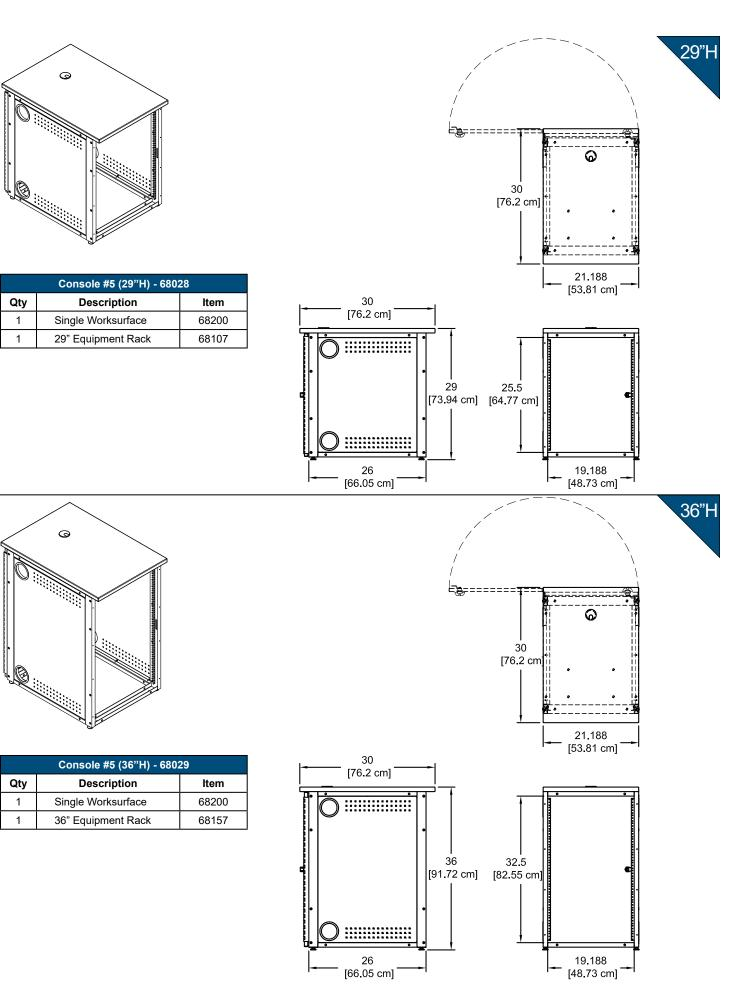


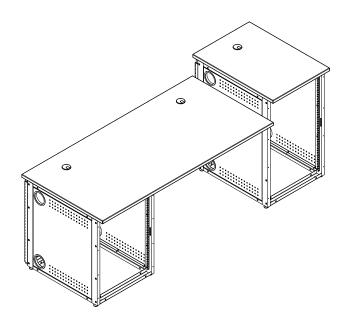
Console #4 (36"H) - 68027		
Qty	Description	ltem
1	36" Radius Corner	68156
1	Triple Worksurface	68202
1	Single Worksurface	68200
2	36" Equipment Rack	68157
2	36" Wall Filler Panel	68151
1	36" Mid-Support Leg	68154



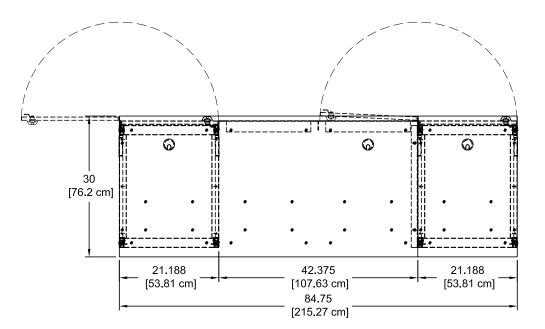


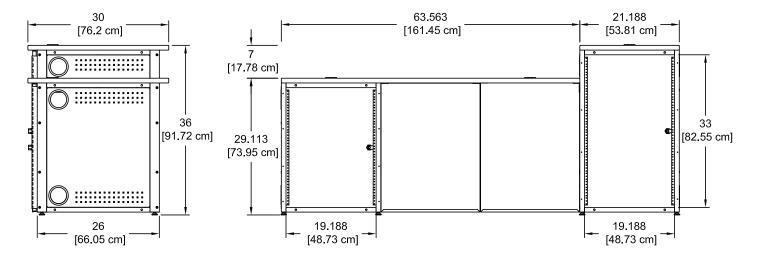
,36"H



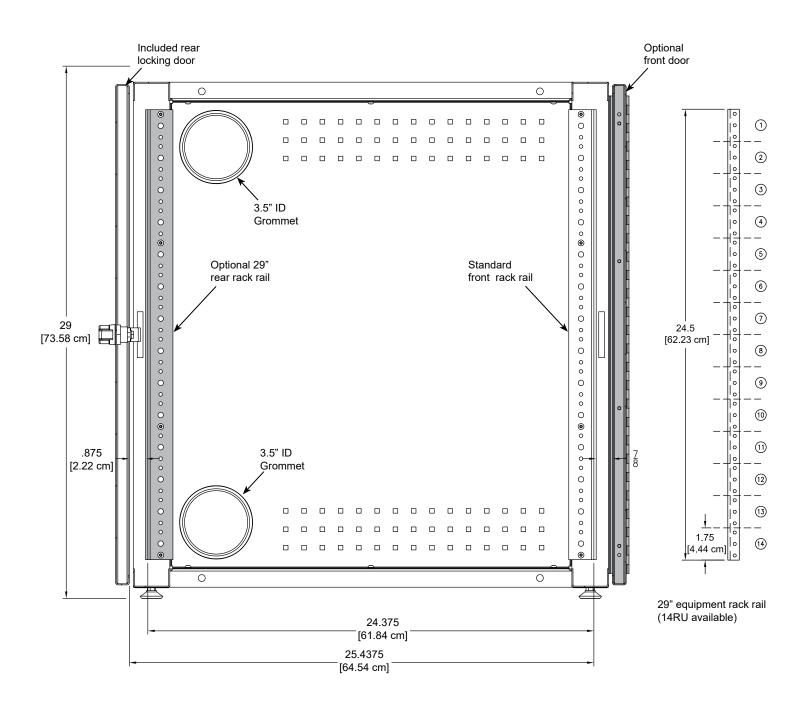


Console #6 - 68030		
Qty	Description	ltem
1	Triple Worksurface	68202
1	Single Worksurface	68200
1	29" Equipment Rack	68107
2	29" Wall Filler Panel	68101
1	36" Equipment Rack	68157
1	Stepped-Height Bracket	68205

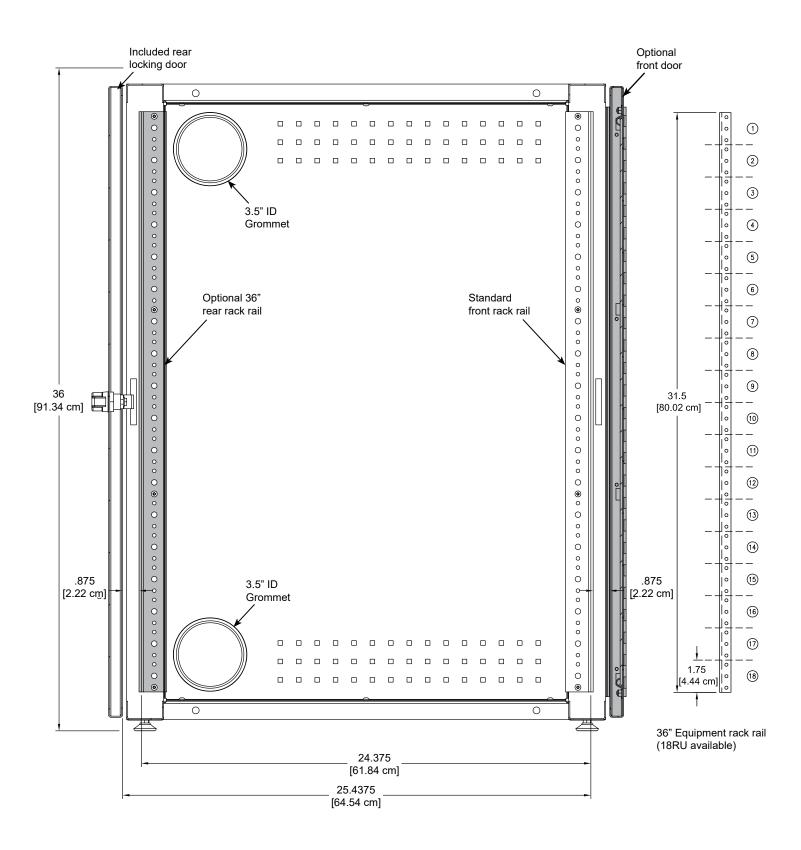




29" Equipment rack section view



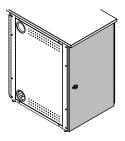
36" Equipment rack section view





Clear Acrylic Locking Door 36"H - 68153 29"H - 68103

- For instructor-side installationCan be installed to be hinged from the
- Can be installed to be hinged from the left or right side



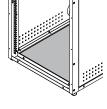
Solid Locking Door 36"H - 68152 29"H - 68102

For instructor-side installation
Can be installed to be hinged from the left or right side



Flip-up Shelf - 68204

- Shelf hinges lock into place in the upright position
- Shelf mounts level with worksurface
- Includes 2" grommet
 Mounting plate available in black or dark gray



Equipment Rack Bottom Shelf - 68203

- Increases security
- · Prevents static electricity and dust build-up
- Includes 4' grommet at back

Not for use on end-support legs or stand-alone equipment racks

	Weight capacity:	35 lb [15.9 kg]
	Dimensions:	21.1875"W [53.8 cm]
upport		x 30"D [76.2 cm] x 1"H
		[2.54 cm]
	Unit weight:	N/A
	Shipping weight:	27.5 lb [12.5 lb]



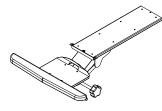
Stepped-Height Bracket - 68205

Connects 29"H console to 36"H console

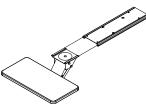


Level-Height Bracket Kit - 68207

 Attaches a worksurface to another worksurface of equal height over an equipment rack



Econo Keyboard Tray - 95520 • 18.375"W [46.7 cm] x 12"D [30.5 cm]



Micro-Arm Keyboard Tray - 95506

- Slides in, out, up and down
- 19.75"W x 10"D

•



Rear Rack Rail Kit 36"H - 68150 29"H - 68100


 Adds 18RU or 14RU to rear of equipment rack

Set of 2



- Mounts under worksurface
- Set of 3

•





7-Outlet Power Strip - 99024

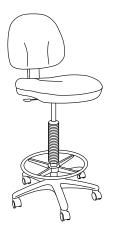
- · Electrical Rating: AC 125V, 15 Amps
- 1000 Joules surge capacity
- 12' cord length
- LED switch
- UL Listed
- Shipping weight: 1.9 lb [.86 kg]



EM Wireless Charging Pad - 99057

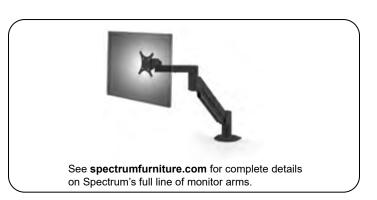
- Uses electromagnetic technology to charge Qi V1.2 compliant IC devices ("Qi" enabled)
- LED to confirm pairing / charging
- Security tab prevents theft
- Requires 3" round cutout to be made by customer
- UL-certified

Note: The unit requires a 7" diameter of clearance to work with Qienabled phones placed in any orientation. The 3" dia cutout should be located on the worksurface <u>at least</u> 3.5" from any edge.



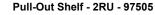
Adjustable Drafting Stool - 38202

- 40-52" height-adjustment via pneumatic cylinder
- 360° swivel
- Tilting backrest
- 18" diameter fixed foot ring
- 5-star base

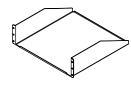


Rack-mount Accessories





- 16ga steel
 - 17.09"W [43.42 cm] x 18.12"D
 - [46.03 cm] x 3.5"H [8.89 cm] • Weight capacity: 50 lb [22.7 kg]
 - Shipping weight: 15.6 lb [7.1 kg]

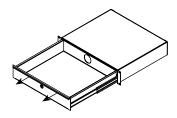


Cantilever Shelf - 3RU - 97502

- 16ga steel
- Shelf: 17.5"W [44.45 cm] x 18"D
- [45.7 cm] x 5.25"H [13.33 cm]
- Weight capacity: 80 lb [36.3 kg]
- Shipping weight: 9.2 lb [4.2 kg]

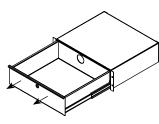
Pull-Out Shelf - 3RU - 97503

- 16ga steel
- 17.09"W [43.42 cm] x 22.11"D [56.14 cm] x 5.25"H [13.33 cm]
- Weight capacity: 80 lb [36.3 kg]
- Shipping weight: 18.5 lb [8.4 kg]



Locking Drawer - 2RU - 97527

- 16ga steel
- Drawer: 15.97"W [40.56 cm] x 14.56"D [36.98 cm] x 3"H [7.63 cm]
- Weight capacity: 50 lb [22.7 kg]
- Shipping weight: 15.85 lb [7.2 kg]



Locking Drawer - 3RU - 97526

16ga steel

- Drawer: 15.97"W [40.56 cm] x 14.56"D [36.98 cm] x 5.25"H [13.33 cm]
- Weight capacity: 50 lb [22.7 kg]
- Shipping weight: 18.5 lb [8.4 kg]

Rack-Mount Blanks

1RU - 975103RU - 975122RU - 975114RU - 97513

- Fills rack spaces where components are not needed
- 16 ga steel
- Shipping weight: <1 lb [.45 kg]

Single Fan - 3RU - 97507

• 120V~50/60 Hz, 15/13W

• 19"W [48.27 cm] x 1.56"D [3.97 cm]

Shipping weight: 3.78 lb [1.7 kg]

• 50 cfm

RoHS



9-Outlet Power Strip - 1RU - 99021

- 8 outlets rear
- (breaker-protected)
- 1 convenience outlet front
- 115VAC, 60 Hz, 15 amps max • 9' power cord
- Front LED power switch
- Enhanced surge protection
- ETL-listed, UL-listed
- 19"W [48.27 cm] x 9.25"D [23.5
- cm] x 1.74"H [4.41 cm]
- Shipping weight: 8.7 lb [3.9 kg]

Double Fan - 3RU - 97506

- 100 cfm
- 120V~50/60 Hz, 15/13W
- RoHS
 - 19"W [48.27 cm] x 1.56"D [3.97 cm] x 5.25"H [13.33 cm]
 - Shipping weight: 5.47 lb [2.5 kg]

X

Wire Lace Kit - 95517

x 5.25"H [13.33 cm]

- Provides wire management
- Mounts to standard rack rails
- Includes (3) lace straps and mounting screws
- Includes (12) 5.5" zip ties
- Shipping weight: 1.25 lb [.57 kg]

See **spectrumfurniture.com** for the latest accessories and detailed warranty information.



We will make it right for you!

Thanks for choosing Spectrum! Spectrum is committed to provide complete customer satisfaction. Each of our products is manufactured from the best materials available and each product is stringently monitored throughout the production process through our P.A.C.E. program (Product Assurance to meet Customer Expectations).

We expressly warrant that Spectrum products will be of good quality and workmanship and free from defect for the period set out in the warranty from the date of delivery.

For a listing of all product specific warranty terms please visit our website at:

https://www.spectrumfurniture.com/en/resources/purchasing-terms-warranty

1-800-235-1262

Toll-free HELPLINE

spectrum@spectrumfurniture.com