Assembly Instructions

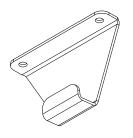
Important

Before you begin, read and comply with all safety and operating instructions, and ensure all parts and correct quantities are included.

Any parts damaged during shipment must be reported within 5 days of receipt. To report information regarding missing parts or damage, to purchase parts or accessories, or if you have any questions, please contact us.

www.spectrumfurniture.com 800-235-1262.715-723-6750

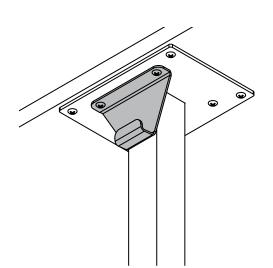
Thank you for purchasing Spectrum products!



(2) 0134011 Hanger bracket

(4) 0113526

#14 x 1-1/4" PHSM screw



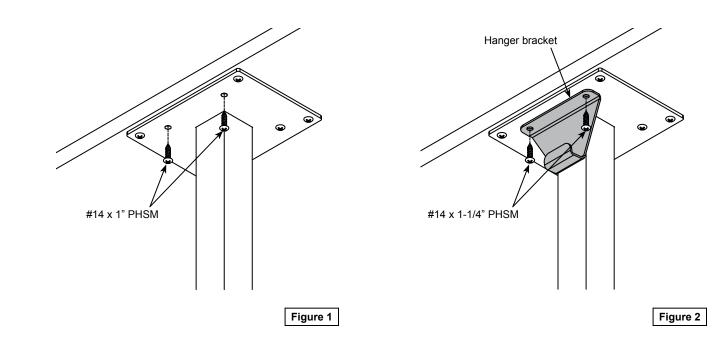
Backpack Hanger for Flex Active Table

37237



Installation

- 1. If installing brackets onto an assembled table, remove the two existing outside leg screws shown. Figure 1.
- 2. Install each hanger bracket as shown with (2) #14 x 1-1/4" PHSM screws. Figure 2.



© 2017 Spectrum Industries Inc., All rights reserved.