# Assembly Instructions

#### 🛕 Important 🛕

Before you begin, read and comply with all safety and operating instructions, and ensure all parts and correct quantities are included.

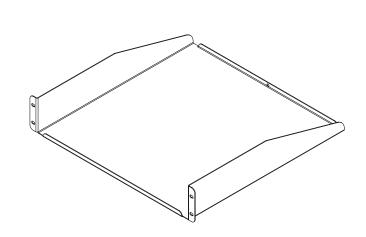
Any parts damaged during shipment must be reported within 5 days of receipt. To report information regarding missing parts or damage, to purchase parts or accessories, or if you have any questions, please contact us.

# www.spectrumfurniture.com 800-235-1262, 715-723-6750

Thank you for purchasing Spectrum products!




(4) 050184 10-32 x 5/8" PHMS

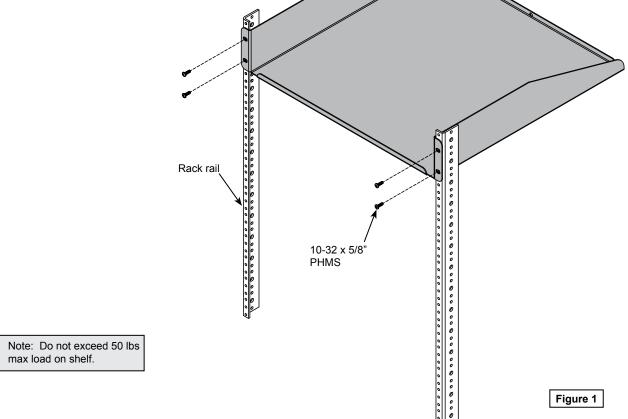


### Rack-mount cantilever shelf (2RU) 97504

## Attach shelf to rack rail

- 1. Determine the preferred mounting location for the shelf on the rack rail. (The shelf requires 2RU). Be sure the shelf does not interfere with other rack-mount components or wiring.
- 2. Attach the shelf to the rack rail using (4) 10-32 x 5/8" PHMS and tighten securely. **Figure 1**.





925 FIRST AVENUE, CHIPPEWA FALLS, WI 54729 / 800-235-1262 / 715-723-6750 / WWW.SPECTRUMFURNITURE.COM

© 2016 Spectrum Industries Inc., All rights reserved.