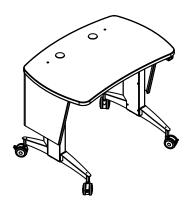
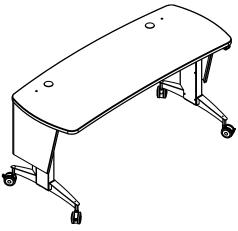


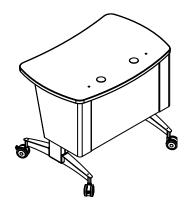
## **Technical Specifications**

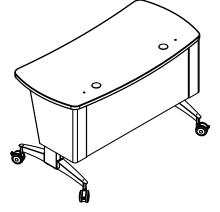














36"W Pivot Premier Workstation<sup>™</sup>

48"W Pivot Premier Workstation<sup>™</sup>



The sit-to-stand Pivot Premier Workstation was designed for today's integrated, active, higher-ed learning environments. Available in three widths, this mobile workstation has a large, height-adjustable worksurface and a wide variety of options to adapt to any situation.

#### Features and Benefits

- Electric telescoping legs adjust worksurface height from 28.5"-42"H
- Available in 36"W, 48"W, or 60"W versions
- Scratch and impact-resistant high-pressure laminate worksurface
- Durable powder coated steel chassis provides a long-lasting finish
- · Worksurface vinyl edging protects walls and furniture
- · Worksurface grommets provide cable access
- Twin-wheel casters provide easy mobility (all 4 locking)
- · Standard laminate colors available to match existing furniture
- 48"W and 60"W versions remains ADA-compliant when used with (1) CPU sling
- Cord management chase on audience-side of each leg provides a safe route for cables to the floor and keeps cords away from instructor

- · Optional Mobile Equipment Rack
- Optional Undermount Rack Cabinet
- Optional Undermount AV Channel with mounting slots provide multiple mounting options for AV over IP decoders or other light AV electronics

Workstation

- · Optional pull-out keyboard tray
- · Optional CPU sling provides mounting for CPU tower
- Optional worksurface power module with AC power plug (requires worksurface cutout)
- · Optional logo panel and laminate insert
- · Ships KD (knocked down) and requires assembly
- · Meets or exceeds applicable ANSI-BIFMA test standards
- Warranted to be free of all defects in materials and workmanship for 10 years
- Designed and assembled in Chippewa Falls, WI, USA

# **Color Options**

Available in Spectrum Expressions colors. See **spectrumfurniture.com** for complete color information.

## **Ordering Instructions**

Spectrum has designed this product to receive the useful options shown here. To ensure your options are ordered correctly please call 1-800-235-1262.

2/23/24 Page 1 of 16

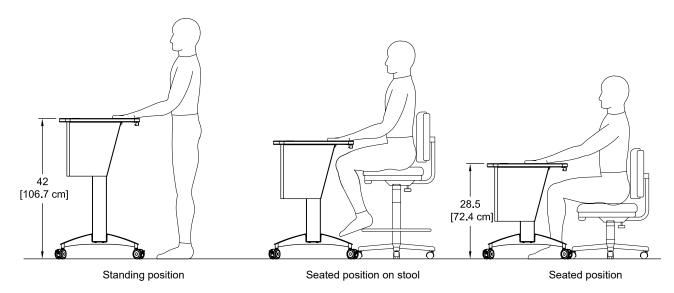
## Construction

- The worksurface, base panel, and surround is constructed from 1" thick composite board with .030" high-pressure laminate on one face, and a balancing phenolic backer on the opposing face
- Leg components consist of 7-gauge steel
- Worksurface edges are covered with 3mm vinyl
- All metal components are finished with a scratch-resistant powder coat epoxy
- Each Pivot Premier Workstation is shipped KD (Knocked-Down) and requires assembly.

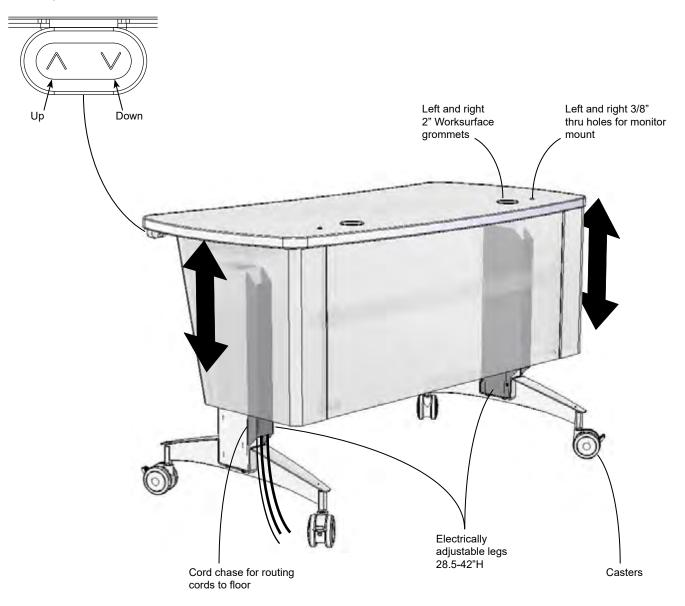
# **Specifications**

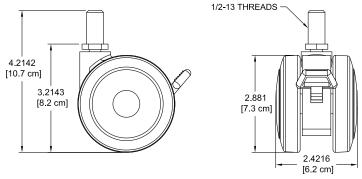
Worksurface height adjustablility (floor to top of worksurface)	42"H [106.7 cm] (fully-raised) 28.5"H [72.4 cm] (fully-lowered)	
Max worksurface capacity	360 lb [163.4 kg]	
Twin-wheel casters	<ul> <li>Diameter: 3"</li> <li>Locking: all 4 casters</li> <li>Weight capacity: 165 lb [75 kg] each</li> </ul>	
ADA-compliance*   ADA-compliance*  ADA-c	Knee clearance  • 36"W Workstation: 25.5"W [64.8 cm] x 19.4"D [49.3]  • 48"W Workstation: 37.5"W [95.3 cm] x 19.4"D [49.3]  • 60"W Workstation: 49.5"W [125.7 cm] x 19.4"D [49.3]  (1 person per workstation)  Note: Worksurface with keyboard trays must be raise The workstation is ADA compliant with up to (1) CPU	3 cm] x 27.5"H [69.9 cm] (36"W Not ADA-Compliant) 3 cm] x 27.5"H [69.9 cm] 0.3 cm] x 27.5"H [69.9 cm] od higher to provide ADA clearance.
Electrical	<ul> <li>Range of motion: 13.5" [34.3 cm]</li> <li>~10 seconds from fully-lowered to fully-raised</li> <li>Inverter: 120V @ 60Hz, max output 300 watts</li> <li>Motors: 18V / 10 amps</li> <li>Typical electrical load during operation: 4.3 amps @ 120 VAC</li> <li>Anti-collision protection</li> </ul>	<ul> <li>8' [243 cm] nominal 3-wire power cord</li> <li>Max load: 1200N (270 lb) [122.6 kg] per actuator total lift capacity: 540 lb [245 kg]</li> <li>Actuators feature non-hydraulic, permanently lubricated screw jacks</li> <li>Actuators rated for 20,000 cycles</li> <li>Approved according to EN 60335-1 and UL 962</li> </ul>
Certifications / Compliance	<ul><li>SCS Indoor Advantage Certified</li><li>Meets or exceeds applicable ANSI-BIFMA test standar</li></ul>	rds
Unit weight (nominal)	99.5 lb [45.2 kg] - <b>36"W</b> 111.5 lb [50.6 kg] - <b>48"W</b> 123.5 lb [56 kg] - <b>60"W</b>	
Shipping weight (nominal)	131 lb [59.5 kg] <b>- 36"W</b> 143 lb [65 kg] <b>- 48"W</b> 155 lb [70.4 kg] <b>- 60"W</b>	

Specifications subject to change without notice



2/23/24 Page 2 of 16

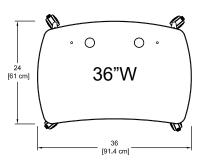




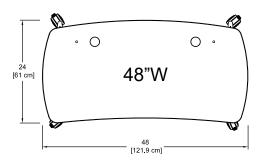
## Worksurface size

# **Power Module option**

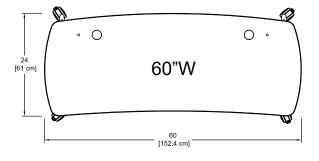
#### ORDER CODE 1 = 36"W Worksurface



#### ORDER CODE 3 = 48"W Worksurface



#### **ORDER CODE 5** = 60"W Worksurface



ORDER CODE 0 = None

ORDER CODE A = Power Module - Black
ORDER CODE B = Power Module - Silver

**ORDER CODE C** = Power Module - White

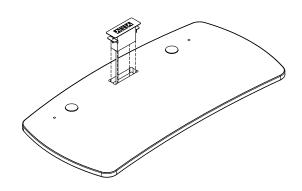








- · Factory-installed
- (2) AC receptacles (tamper-resistant)
- (2) USB ports rated at 2.1A each (10.5 watts)
- · Aluminum housing and flange
- 10' 14AWG \*3C power cord
- When specified, the Power Module is centered on the audience-side edge of the worksurface
- Worksurface cutout size: 5.65"W x 1.65"D
- · ETL-certified



# **Cutout options**

ORDER CODE 00 = None

**ORDER CODE 01** = Custom cutout(s)



Please contact Spectrum with preferred accessories and cutouts for assistance with worksurface cutout placement.

2/23/24 Page 4 of 16

# Logo Panel option

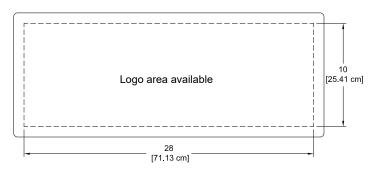
ORDER CODE 0 = None

**ORDER CODE 1** = Custom logo w/ matching laminate backer

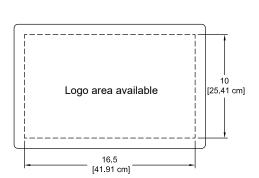
**ORDER CODE 3** = Custom logo w/ black laminate backer

**ORDER CODE 4** = Custom logo w/ white laminate backer

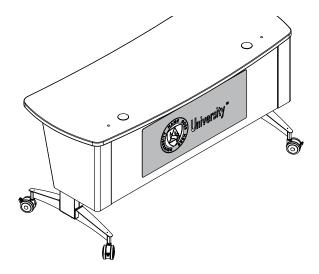
ORDER CODE 5 = Custom printed backer

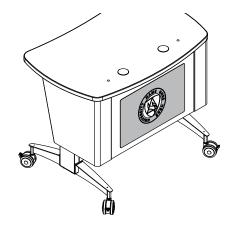


(for 48" and 60" Pivot Premier Workstations)

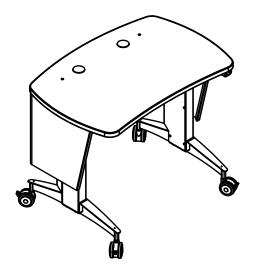


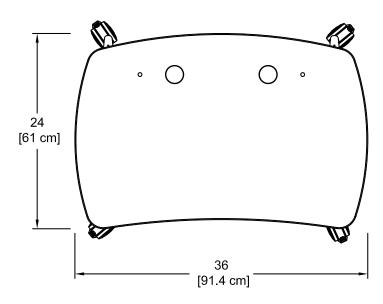
(for 36" Pivot Premier Workstation)

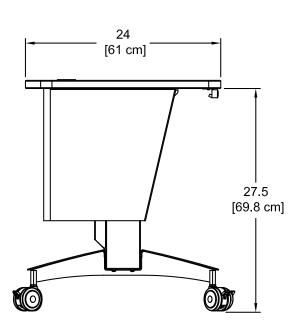


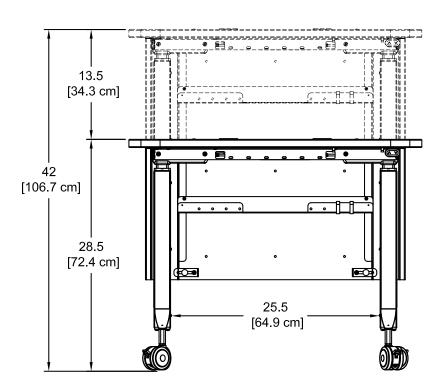


2/23/24 Page 5 of 16

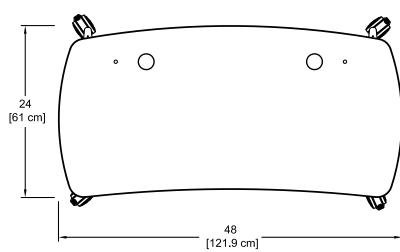


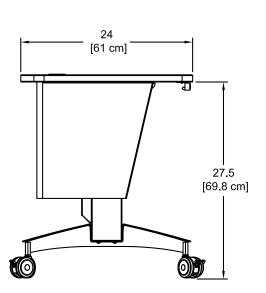


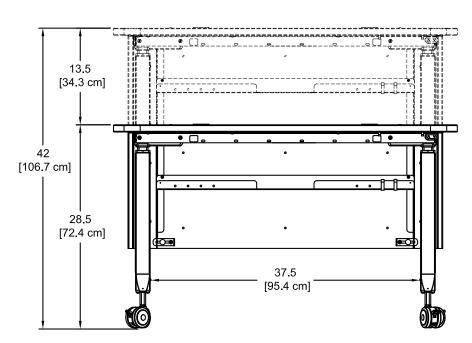




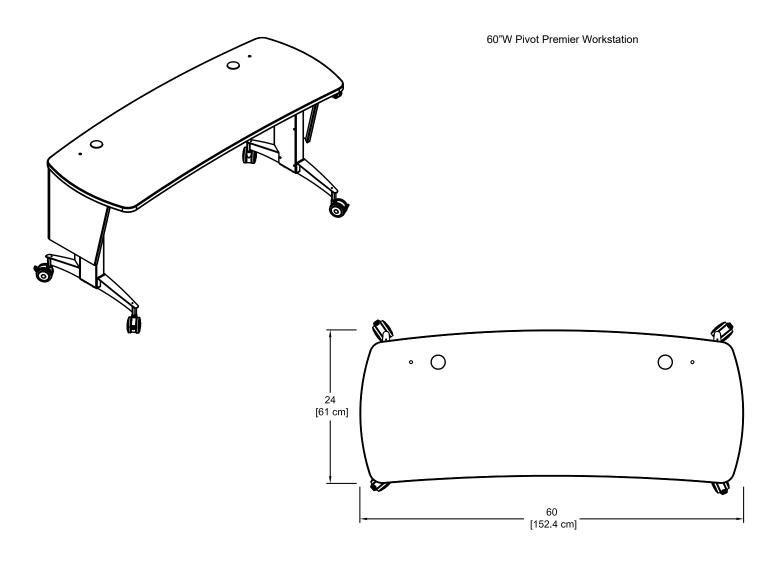


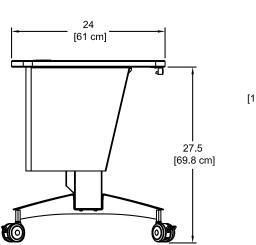


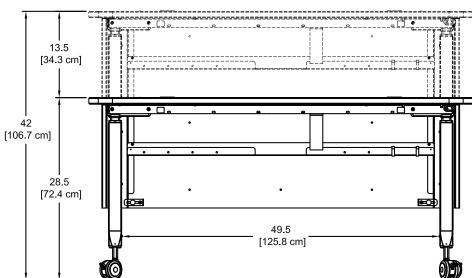




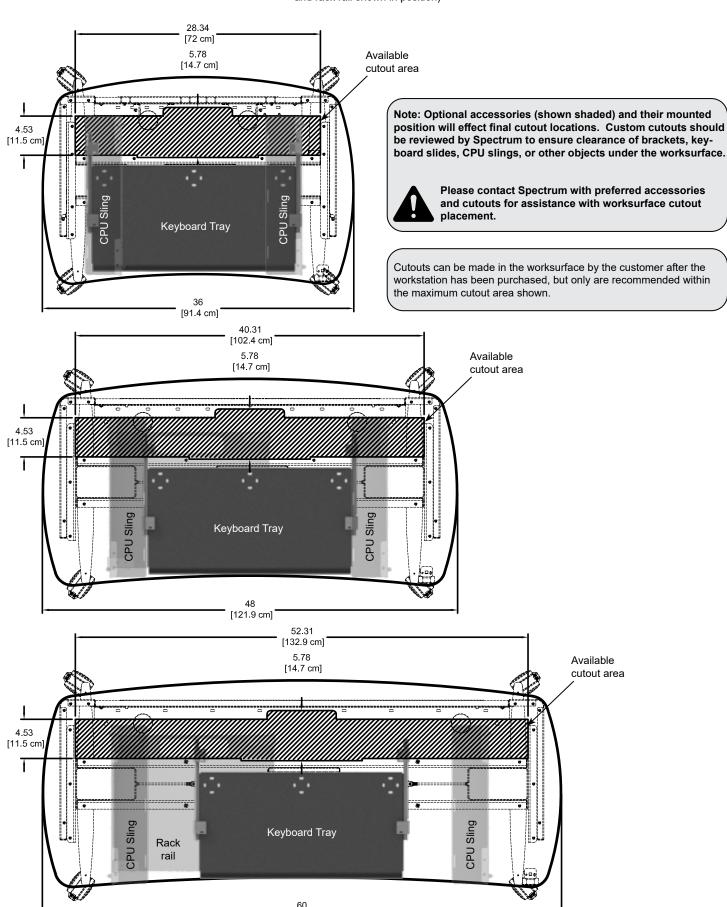
2/23/24 Page 7 of 16







2/23/24 Page 8 of 16



[152.4 cm]

# Common accessories and locations CPU sling Keyboard Tray 6RU Rack 36"W Keyboard Tray + CPU sling 6RU Rack + CPU sling Keyboard Tray + CPU sling 6RU Rack option + CPU sling Keyboard Tray + 6RU Rack

Page 10 of 16

2/23/24

#### Accessories



#### **CPU Sling - 38982**

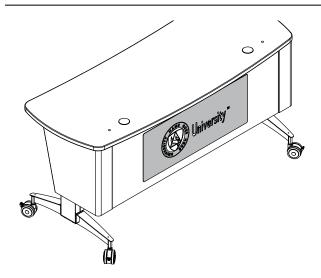
- 4.25"W [10.8 cm] x 18.75"D [47.625 cm] x 14.125"-19.125"H [35.88 cm - 48.6 cm]
- 16 ga steel
- · Black powdercoat
- Includes nylon straps
- · Can be installed on left or right
- Unit weight: 7.5 lb [3.4 kg]
- Shipping weight: 8.5 lb [3.86 kg]



Pull-out Keyboard Tray - 55496

- 24"W [61 cm] x 11.625"D [29.5 cm] x 2.43"H [6.1 cm]
- 16 ga steel
- · Shipping weight: 10 lb [4.5 kg]


Note: On the 48"W workstation, the keyboard tray is <u>not</u> compatible with the 95036 Undermount Rack Cabinet. On the 60"W workstation, the keyboard tray is compatible with (1) Undermount Rack Cabinet <u>or</u> (1) CPU sling.

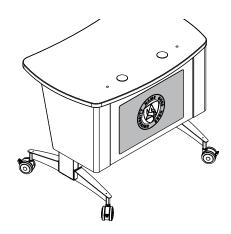


# Customized Logo Panel - 55199 (for 48" and 60" Pivot Premier Workstations)

- Attaches to audience-side
- · Available with black, white, matching, or printed laminate backer
- · To get panel customized-contact Spectrum for details
- · New logos require a first time logo charge
- Customer-installed

Dimensions:	30"W [76.2 cm] x 12"H [30.48 cm]
Available logo area:	28"W [71.1 cm] x 10"H [25.41 cm]
Unit weight:	6 lb [2.7 kg]
Shipping weight:	8 lb [3.6 kg]

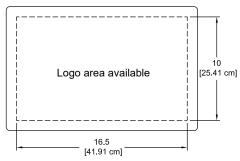




# Customized Logo Panel - 55111 (for 36" Pivot Premier Workstation)

- · Attaches to audience-side
- · Available with black, white, or matching laminate backer
- · To get panel customized-contact Spectrum for details
- · New logos require a first time logo charge
- · Customer-installed

Dimensions:	18.5"W [47 cm] x 12"H [30.48 cm]
Available logo area:	16.5"W [41.91 cm] x 10"H [25.41 cm]
Unit weight:	2.35 lb [1 kg]
Shipping weight:	4.35 lb [1.97 kg]

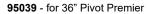


#### **Undermount AV Channel**

**95039** - for 36" Pivot Premier **95038** - for 48" Pivot Premier **95037** - for 60" Pivot Premier

- Installs behind modesty panel (concealed)
- Slots provide multiple mounting options for AV over IP or other light AV electronics
- 2" side grommets simplify cable routing
- 20 ga steel
- Black powdercoat
- Customer assembled





Note: Undermount AV Channel is <u>not</u> compatible with an installed 95036 Undermount Rack Cabinet.



95038 - for 48" Pivot Premier




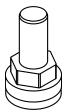
95037 - for 60" Pivot Premier

Channel Dimensions: (D x H x W)	4" [10.2 cm] x 16" [40.6 cm] x 11" [27.9 cm]	4" [10.2 cm] x 16" [40.6 cm] x 23" [58.4 cm]	4" [10.2 cm] x 16" [40.6 cm] x 35" [88.9 cm]
Unit weight:	4.1 lb [1.9 kg]	6.2 lb [2.8 kg	8.4 lb [3.8 kg] - (95037)
Shipping weight:	7.1 lb [3.2 kg]	9.2 lb [4.2 kg]	11.4 lb [5.2 kg] - (95037)









#### Glide Kit - 95040

- · Allows Pivot Premier to be stationary
- 1/2-13 thread
- Set of 4
- Shipping weight: .5 lb [.23 kg]

2/23/24 Page 12 of 16

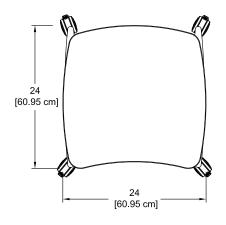


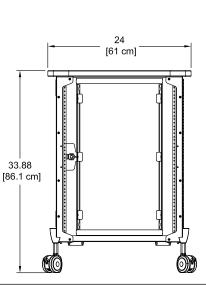
See compatible rack-mount accessories on next page

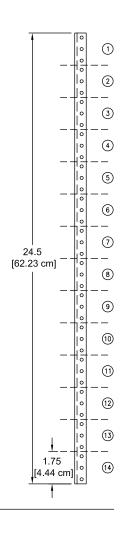
#### Companion Equipment Rack - 55559

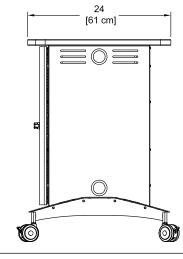
- Freestanding rack provides 14RU on instructor-side (Rear requires 68100 Rear Rack Rail Kit)
- Locking casters provide mobility
- Standard rear door with matching laminate panel (non-acrylic)
- 2" side grommets provide easy cord routing
- · Ventilated side and bottom panels keep equipment cool
- Available in same matching colors as Pivot Premier
- Customer-assembled

Overall Dimensions:	24"W [61 cm] x 24"D [61 cm] x 33.9"H [86.1 cm]
Rack units:	14RU
RU depth:	16"
Unit weight:	64.4 lb [29.2 kg]
Shipping weight:	94.4 lb [42.9 kg]











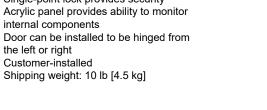
#### Acrylic Instructor-Side Door - 55560

- · Installs on Companion Equipment Rack
- Single-point lock provides security
- internal components
- the left or right
- Customer-installed
- Shipping weight: 10 lb [4.5 kg]

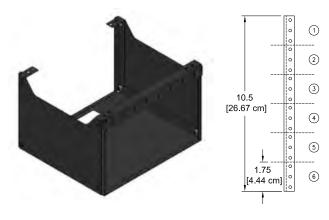


#### Rear Rack Rail Kit - 68100

- · Adds 14RU to student-side of Companion Equipment Rack
- Set of 2
- Shipping weight: 3.2 lb [1.5 kg]



Page 13 of 16 2/23/24



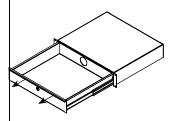
See compatible rack-mount accessories below.

#### **Undermount Rack Cabinet - 95036**

- 19.2"W [48.8 cm] x 16.3"D [41.4 cm] x 12.5"H [31.75 cm]
- · 6RU front and rear
- Accepts standard rack equipment up to 16.038"D
- Lower cutout for cable routing
- 20 ga steel
- Black powdercoat
- Customer assembled
- · Shipping weight: 13 lb [5.9 kg]

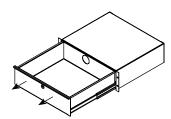
Note: The 95036 Undermount Rack Cabinet is <u>not</u> compatible with an installed Undermount AV Channel.

# Rack-mount Accessories



#### Locking Drawer - 2RU - 97527

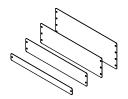
- 16ga steel
- Drawer: 15.97"W [40.56 cm] x 14.56"D [36.98 cm] x 3"H [7.63 cm]
- · Weight capacity: 50 lb [22.7 kg]
- · Shipping weight: 15.85 lb [7.2 kg]



#### Locking Drawer - 3RU - 97526

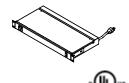
- 16ga steel
- Drawer: 15.97"W [40.56 cm] x 14.56"D [36.98 cm] x 5.25"H [13.33 cm]
- Weight capacity: 50 lb [22.7 kg]
- Shipping weight: 18.5 lb [8.4 kg]

#### **Rack-Mount Blanks**



1RU - 97510 3RU - 97512 2RU - 97511 4RU - 97513

- Fills rack spaces where components are not needed
- 16 ga steel
- Shipping weight: <1 lb [.45 kg]



#### 9-Outlet Power Strip - 1RU - 99021

- 8 outlets rear (breaker-protected)
- 1 convenience outlet front
- 115VAC, 60 Hz, 15 amps max
- 9' power cord
- Front LED power switch
- Enhanced surge protection
- ETL-listed, UL-listed
- 19"W [48.27 cm] x 9.25"D [23.5 cm] x 1.74"H [4.41 cm]
- Shipping weight: 8.7 lb [3.9 kg]



#### Single Fan - 3RU - 97507

- 50 cfm
- 120V~50/60 Hz, 15/13W
- RoHS
- 19"W [48.27 cm] x 1.56"D [3.97 cm] x 5.25"H [13.33 cm]
- Shipping weight: 3.78 lb [1.7 kg]



#### Double Fan - 3RU - 97506

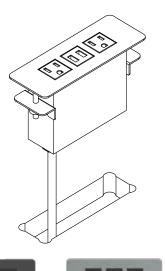
- 100 cfm
- 120V~50/60 Hz, 15/13W
- RoHS
- 19"W [48.27 cm] x 1.56"D [3.97 cm] x 5.25"H [13.33 cm]
- · Shipping weight: 5.47 lb [2.5 kg]



#### Wire Lace Kit - 95517

- Provides wire management
- Mounts to standard rack rails
- Includes (3) lace straps and mounting screws
- Includes (12) 5.5" zip ties
- Shipping weight: 1.25 lb [.57 kg]

2/23/24 Page 14 of 16







#### Power Module - 99058

- (2) AC power outlets
- (2) USB charge ports
- Aluminum housing and flange
- · Thumbscrew clamps
- Requires worksurface cutout made by customer
- ETL-certified
- · Available in black, silver, or white
- · Customer-installed

Cutout required:	5.65"W [14.35 cm] x 1.65"D [4.19 cm]
Power cord:	10' [305 cm] 14AWG *3C power cord
Power receptacles:	125V, 60hz, 15A tamper-resistant
USB charging ports:	2.1A (10.5W) (not data-compatible)
Dimensions:	6.38"W [16.2 cm] x 2.36"D [6 cm] x 3.54"H [9 cm]
Unit weight:	2 lb [.9 kg]
Shipping weight:	2.35 lb [1 kg]

#### **Product update**

New USB-C Power Module version available. See details at:

www.spectrumfurniture.com



## Battery / Control Box Compatibility:



The CBD6S Linak control box is compatible with this battery pack.



Older CBD4 Linak control boxes are not compatible with this battery pack.

#### Rechargeable Battery Pack System - 99045

- Creates a mobile workstation / desk by providing the ability to operate the unit in locations without AC power
- Compact, lightweight lithium-ion battery plugs into and charges from the existing workstation control box
- On-board LED light bars indicate charge capacity level
- Audio alarm signals when charging is needed
- · Thermal switch protection, overcurrent protection
- Easy customer-installation

Battery Type	Lithium-ion
Capacity	2.2 Ah / 53 Wh
Voltage (nominal)	24V
Discharge current	9A (max)
Max charging voltage	40V DC
Charging current	0.5 A
Certifications	EN 62133 (Battery safety testing)
	UL 1642 (Lithium cells, standard test)
	UN 38.3 (Transportation of Lithium batteries)
	UL 2054 (Household and commercial batteries)
	EN 60335-1 with CBH Advanced
Unit weight: (nominal)	1.32 lb [.6 kg]
Shipping weight: (nominal)	2 lb [.9 kg]



#### 7-Outlet Power Strip - 99024

- Electrical Rating: AC 125V, 15 Amps
- 1000 Joules surge capacity
- 12' cord length
- LED switch
- UL Listed
- Shipping weight: 1.9 lb [.86 kg]



See **spectrumfurniture.com** for complete details on Spectrum's full line of monitor arms.

See **spectrumfurniture.com** for the latest accessories and detailed warranty information.

2/23/24

## Warranty

#### We will make it right for you!

Thanks for choosing Spectrum! Spectrum is committed to provide complete customer satisfaction. Each of our products is manufactured from the best materials available and each product is stringently monitored throughout the production process through our P.A.C.E. program (Product Assurance to meet Customer Expectations).

We expressly warrant that Spectrum products will be of good quality and workmanship and free from defect for the period set out in the warranty from the date of delivery.

For a listing of all product specific warranty terms please visit our website at:

https://www.spectrumfurniture.com/en/resources/purchasing-terms-warranty

1-800-235-1262

Toll-free HELPLINE

spectrum@spectrumfurniture.com